GRIFOLS

First Half 2022 Results

Grifols' business momentum delivers EUR 2,810 million in revenues and EUR 618 million in EBITDA as plasma collections accelerate

Revenues grow 10.8% driven by Biopharma increase of 16.5%. EBITDA margin stands at 22.0%

- Grifols revenues increase by 10.8% (3.4% cc) driven by robust Biopharma performance (EUR 2,313 million; 16.5%; 8.3% cc). Higher plasma collections and increase in key protein volumes, coupled with pricing, favorable product mix and FX, plus Biotest acquisition, are primary drivers of growth
- Plasma collections grow by 22%, a positive trend expected to further accelerate in second half of 2022
- Diagnostic declines to EUR 329 million (-16.7%; -21.0% cc) due mainly to finalization of COVID-19 testing agreement and mandatory Zika-virus screening, partially offset by strong growth of Blood Typing Solutions
- EBITDA sequentially improves to EUR 618 million, with a 22.0% margin (22.8% excluding Biotest), driven by revenue growth, operational leverage and effective operational cost control
- Net profit totals EUR 144 million, reflecting higher financial expenses linked with Biotest acquisition
- Deleveraging remains core priority: focus on improvement of EBITDA, cash flow generation and capital allocation discipline. Grifols sold the business of MedKeeper in July

Grifols' Co-CEOs Raimon Grifols Roura and Victor Grifols Deu commented:

"This solid first half performance reflects current momentum including a significant acceleration in plasma collections, a trend we expect to continue into the second half of 2022."

"We were pleased to complete the Biotest acquisition in the period. This transaction marks a strategic and transformational milestone for Grifols that will strengthen our global plasma capacity, expand our product portfolio and accelerate our innovation efforts with high value-added projects."

"With a streamlined organizational structure and clear strategic focus, Grifols is well placed for the future as we continue to capture the strong underlying demand and drive innovation of new life-enhancing plasma proteins."

Barcelona, July 28, 2022.- Grifols (MCE:GRF, MCE:GRF.P, NASDAQ:GRFS) reported EUR 2,810.1 million in revenues in the first half of 2022, an increase of 10.8% (3.4% cc¹) compared to the same period of 2021. These solid results were driven by strong Biopharma² performance, sustained robust underlying demand, the consolidation of the Biotest acquisition, and FX tailwinds. EBITDA increased to EUR 618.3 million, delivering a margin of 22.0% (22.8% excluding Biotest).

This performance reflects a sequential improvement for the first half of 2022, a period marked by stronger fundamentals, including a significant acceleration of plasma collections, streamlined the business organization-wide while working to accelerate key R+D projects.

Biopharma revenues grew by 16.5% (8.3% cc) to EUR 2,312.9 million in the first half of the year, driven by an improvement in plasma collections, robust underlying demand for key proteins, price increases and favorable product mix, as well as a two-month contribution from Biotest. Revenues increased by 11.5% (3.3% cc) to EUR 2,214.6 million, excluding Biotest.

Immunoglobulins, alpha-1 antitrypsin, specialty proteins, and new-product contributions were all strong, with overall performance partially offset by Q2 2021 albumin phasing in China due to the integration of Grifols' plasma-derived products distribution into the Shanghai RAAS commercial platform. Excluding this impact, Biopharma revenues grew 19.8% (11.3% cc).

Recent product launches continue to drive performance, with double-digit growth. Of note are sales increases of Xembify[®] (44.9%; 31.2% cc), Vistaseal[™] (57.6%; 44.4% cc), and Tavlesse[®] (43.4%, 43.0% cc) in the first half of the year.

Plasma collections continue to accelerate, expanding 22% YTD³, trending above pre-COVID levels. The primary drivers behind this upward trend are new and recently-acquired plasma centers; greater plasma volumes from regular centers; and technological, digital, and operational enhancements. The current trend is expected to further accelerate in the second half of 2022.

Diagnostic revenues declined by 16.7% (-21.0% cc) to EUR 329.4 million in the first half of 2022, affected primarily by the non-recurring sales of TMA (Transcription-Mediated Amplification) molecular tests to detect SARS-CoV-2 in 2021. Excluding this impact, the business unit decreased by 5.2% cc due to the termination of mandatory Zika-virus testing, and pricing, partially offset by robust sales of blood typing solutions in the United States, Mexico, and Italy.

Bio Supplies, which now solely includes the Bio Supplies Commercial business line, reported a 1.4% drop in revenues (-8.2% cc) to EUR 52.6 million in the first half of 2022, impacted by lower sales of albumin and fraction V for non-therapeutic use. Bio Supplies Diagnostic sales partially offset this decline.

Others⁴, which mainly comprises Healthcare Solutions (formerly Hospital Division) and third-party plasma sales, reported a decrease in revenues of 9.5% (-13.1% cc) to EUR 124.2 million, impacted by the conclusion of third-party plasma sales contracts. Excluding this impact, Others grew by 11.2% (7.6 cc) to EUR 103.5 million, fueled by the expansion in hospital investments.

¹ Operating or constant currency (cc) excludes changes rates variations reported in the period

² Biopharma Business Unit corresponds to former Bioscience Division

³ Comparing first 28 weeks of 2022 with first 28 weeks of 2021

⁴ Others mainly includes Healthcare Solutions, Source Plasma, and Services & Royalties

Gross margin grew to 38.2%, an improvement over the 35.4% reported in the second half of 2021. Absorption of fixed costs contributed to the sequential improvement, constrained by a still high cost per liter resulting from donor compensation and labor cost inflation.

EBITDA grew to EUR 618.3 million in the first half of the year, at a 22.0% margin (22.8% excluding Biotest), compared to EUR 327.0 million and 13.6% in the second half of 2021. Grifols continued to contain operating expenses through a savings plan, plus re-prioritization of R+D projects and divestments of non-strategic assets. These efforts helped to offset higher expenses stemming from Biotest, including Biotest Next Level (BNL) project⁵ costs, and inflationary pressures.

In July 2022, Grifols sold in cash substantially all of the assets of its subsidiary Goetech LLC, whose trade name is MedKeeper, which develops and markets innovative mobile and cloud-based IT applications aimed at helping hospital pharmacies boost productivity, process safety and compliance.

Adjusted EBITDA was EUR 562 million, with an adjusted EBITDA margin of 20.0%. Excluding Biotest, adjusted EBITDA margin stood at 20.7%.

The completion of the **Biotest** acquisition in April 2022 marks an important milestone. This transaction will bolster the availability of Grifols' plasma therapies; accelerate the R+D pipeline; broaden the product portfolio; expand the company's geographical footprint; and further fuel revenue growth and margin expansion.

Total **net investment in R+D+i** totaled EUR 162.5 million (EUR 155.3 million and 174.0 million in the first and second half of 2021, respectively), representing 5.8% of revenues.

Share of profits associated core activities included an impact of EUR 73 million related to the increased equity in Grifols' Access Biologicals, following the execution of the call option, signed in 2017, to acquire the remaining 51% of capital. The acquisition will help drive the growth of Bio Supplies by reinforcing and expanding its portfolio with a more robust offering of biological products. This transaction will particularly boost Grifols' standing as a reputed supplier of biological products for in-vitro diagnostics, cell cultures and diagnostic R+D solutions.

The **financial result** stood at EUR 198.8 million in the first half of the year (EUR 119.4 million and EUR 158.4 million in the first and second half of 2021, respectively) due to the issuance of senior unsecured bonds to finance the Biotest investment and higher interest rates. Currently, Grifols has low exposure to interest rate hikes, as c.65% of its debt is tied to a fixed interest rate and only c.22% is pegged to a USD floating interest rate.

The **reported net profit** totaled EUR 143.6 million.

Excluding the impact of IFRS 16⁶, **net financial debt** reached EUR 8,994.1 million and the leverage ratio stood at 9.0x (8.8x cc). The ratio increased during the year as a result of strategic investment in Biotest and the impacts of COVID-19 on EBITDA over the last twelve months.

⁵ Biotest Next Level (BNL) project is aimed at expanding production capacity in Dreieich, Germany, and at develop three key R&D projects (IgG Next Gen, Trimodulin, Fibrinogen)

⁶ As of June 30, 2022, the impact of IFRS 16 on total debts stands at EUR 1,068.3 million

The quarterly financial covenant of 5x net debt to EBITDA is no longer in place following the refinancing process in November 2019. Grifols does not face any significant maturity repayments or down payments until 2025.

Despite short-term challenges, Grifols' commitment to deleveraging remains firm, supported by its strong business fundamentals, improvements in profitability and operating cash generation, and capital allocation discipline.

As of June 30, 2022, Grifols' strong **liquidity position** stood at EUR 1,611 million, including a **cash position** of EUR 525 million.

Grifols' fundamentals remain strong, with improvement expected to continue triggered by higher plasma collections and organization-wide efforts to advance innovation and streamline operations.

About Grifols

Grifols is a global healthcare company founded in Barcelona in 1909 committed to improving the health and well-being of people around the world. Its three main business units - Biopharma, Diagnostic and Bio Supplies - develop, produce and market innovative solutions and services that are sold in more than 110 countries.

Pioneers in the plasma industry, Grifols operates a growing network of donation centers worldwide. It transforms collected plasma into essential medicines to treat rare, chronic and, at times, life-threatening conditions. As a recognized leader in transfusion medicine, Grifols also offers a comprehensive portfolio of solutions designed to enhance safety from donation to transfusion. In addition, the company supplies tools, information and services that enable hospitals, pharmacies and healthcare professionals to efficiently deliver expert medical care.

Grifols, with more than 27,000 employees in more than 30 countries, is committed to a sustainable business model that sets the standard for continuous innovation, quality, safety and ethical leadership.

In 2021, Grifols' economic impact in its core countries of operation was EUR 7.7 billion. The company also generated 141,500 jobs, including indirect and induced jobs.

The company's class A shares are listed on the Spanish Stock Exchange, where they are part of the Ibex-35 (MCE:GRF). Grifols non-voting class B shares are listed on the Mercado Continuo (MCE:GRF.P) and on the U.S. NASDAQ through ADRs (NASDAQ:GRFS).

For more information about Grifols, please visit www.grifols.com













GRIFOLS

Unlocking Further Growth

2022 Half Year Results

July 28, 2022



Legal Disclaimer

Important Information

This presentation does not constitute an offer or invitation to purchase or subscribe shares, in accordance with the provisions of the Spanish Securities Market Law (Royal Legislative Decree 4/2015, of 23 October, as amended and restated from time to time), Royal Decree 1310/2005, of November 4, and its implementing regulations. In addition, this document does not constitute an offer of purchase, sale or exchange, nor a request for an offer of purchase, sale or exchange of securities, nor a request for any vote or approval in any other jurisdiction.

Forward-Looking Statements

This presentation contains forward-looking information and statements about GRIFOLS based on current assumptions and forecast made by GRIFOLS management, including pro forma figures, estimates and their underlying assumptions, statements regarding plans, objectives and expectations with respect to capital expenditures, synergies, products and services, and statements regarding future performance. Forward-looking statements are statements that are not historical facts and are generally identified by the words "expected", "potential", "estimates" and similar expressions.

Although Grifols believes that the expectations reflected in such forward-looking statements are reasonable, various known and unknown risks, uncertainties and other factors could lead to material differences between the actual future results, financial situation, development or performance of the Company and the estimates given here. These factors include those discussed in our public reports filed with the Comisión Nacional del Mercado de Valores and the Securities and Exchange Commission, which are accessible to the public. The Company assumes no liability whatsoever to update these forward-looking statements or conform them to future events or developments. Forward-looking statements are not guarantees of future performance. They have not been reviewed by the auditors of Grifols.

Notwithstanding the above, any forward looking statements contained in the Biotest presentation of September 17, 2021 are no longer valid and should not be taken into account by our shareholders or investors.

NON-GAAP Financial Measures

This presentation refers to certain non-GAAP financial measures. The presentation of these financial measures is not intended to be considered in isolation, or as a substitute for, or superior to, the financial information prepared and presented in accordance with GAAP. Investors are cautioned that there are material limitations associated with the use of non-GAAP financial measures as an analytical tool. In addition, these measures may be different from non-GAAP financial measures used by other companies, limiting their usefulness for comparative purposes. We compensate for these limitations by providing specific information regarding GAAP amounts excluded from these non-GAAP financial measures. A reconciliation of these non-GAAP financial measures to the most directly comparable GAAP financial measures can be found in our Grifols Financial Statements.

2022 Half Year Results

Grifols Further Reinforced its Fundamentals in 1H 2022...

Stronger pipeline to ensure a balanced risk-value portfolio

therapeutic areas...

key projects launched in 1H'22

Accelerating **INNOVATION** **© c.400** plasma centers





(through SRAAS)

+37 plasma centers in 1H'22

Enhanced our manufacturing capacity

22mL/year

in the U.S., Spain, Ireland and Germany

INDUSTRIAL excellence

Global **EXPANSION**

PLASMA

at the core

Operations in

100+ countries

Subsidiaries in

30+ countries

2022 Half Year Results

... Accelerating The Pipeline, Amplified by Biotest Acquisition ...

Grifols' balanced risk-value innovation pipeline

	Discovery	Pre-Clinical	Phase 1	Phase	2	Phase 3	Phase 4 / Regulatory	LCM
ěže		recIG		 		IVIG-PEG	Xembify® Europe	Xembifv®
immunology	++	Spike in PdIG with enriched recombinant libraries (PID)				IVIgG Next Gen PID	Xembiry**	Prefilled syringes
						Xembify® in CLL	Bi-weekly dose	
6 Hamatalami						PRECIOSA D.Cirrhosis		
Hepatology/	++					(Alb.20%)		FlexBag® US. EUR
Intensive Care						APACHE ACLF (Alb 5%)		US, EUK
Pulmonology		Alpha-1 AT Non-cystic fibrosis bronchiectasis		Alpha-1 / 15% (SC Art deficiency	:)		SPARTA - Prolastin-C®	Prolastin® EU 4-5gr vials
Hematology	+			ATIII in Sep	sis***	Fibrinogen Cong. Deficiency & severe hypofibrinogen Fibrinogen Acquired Deficiency IVIgG Next Gen - ITP	Fostamatinib** ITP – Refractory patients	
Others	**	GIGA 564 GIGA 2328 Anti-CTLA-4 mAb Anti-CTLA-4 mAl Oncology Oncology		AKST4290 nAMD & DR	AKST1210 ESRD-CI		Fibrin Sealant Biosurgery Pediatric Use	
-0-4		GIGA 2339				Trimodulin sCAP		
Infectious Diseases	+++	HBV Recombinant hyperimmune Ig				Cytotect® Pregnancy (CMV infection)		
				GRF6019	ABvac40			
Neurology		AKST 1220		AD	MD	AMBAR-Next		
	***	CADASIL		GRF6021	AKST4290 PD	AWBAK-Next		

Commercial launches

VistaSeal™ Fibrin Sealant (Human)

Launched in 1H'22 in Canada, Italy, Switzerland, Estonia and Australia



Expected to launch in 2H'22 in Czech Republic, Norway and Denmark

Significant milestones

Xembify®: receives approvals in Europe and in Australia · Plans to launch for Pl¹ and SID² in Wales (UK) and Australia before year-end, in Spain in FY23, and in France in FY24

Xembify® CLL: IND submitted and final protocol developed incorporating FDA feedback · FPFV³ planned for Q3/Q4

PRECIOSA: acceleration of patient enrollment plan, with 20+ sites activated, a 50% increase in no. of active sites

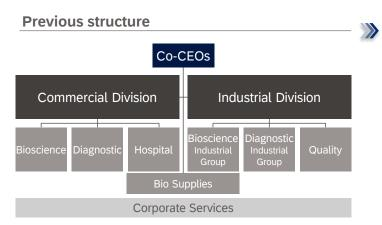
Fibrinogen (acquired deficiency): successful interim analysis on 120 patients · Study attains its patient enrollment objective

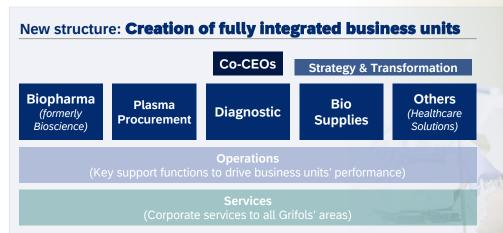


ATIII in sepsis: long-term collaboration agreement to develop and commercialize an Antithrombin III therapy, used to treat sepsis

AMBAR-Next: draft protocol and Type-B meeting with FDA submitted. FPFV³ planned for Q4'22/Q1'23

... and Streamlined the Organization





Value-driven organization

- Enhanced effectiveness and operational efficiencies
- ✓ Stronger governance model
- Accountability over execution
- ✓ Greater speed and agility through organization-wide services
- ✓ Faster time-to-market reaction
- Reduced operational complexity

2022 Half Year Results -- 5- GR



1H 2022 Grifols and Biotest Results – **Highlights**

Business momentum backed by the acceleration of plasma collections drives sequential performance improvement. Commitment to deleveraging remaining firm

Revenues - EUR 2,810m (10.8%; 3.4% cc)

Robust growth driven by the Biopharma Business Unit **(+16.5%; 8.3% cc):** plasma collections improvement driving increase in volume growth of IG and most key proteins; price increases; favorable product mix; FX tailwind; plus Biotest's contribution

Margins – EBITDA EUR 618m (22.0%)

Significant sequential improvement supported by: revenues increase; product mix; higher fixed costs absorption rate; cost savings; and R+D re-prioritization. Margins remain affected by still-high donor compensation and inflationary pressures, while also by Biotest Next Level¹ project costs

Deleveraging

Remains to be a key priority. Focus on EBITDA improvement, cash flow generation and capital allocation discipline



Consolidation of Biotest since May'22. Clinical trials of novel key proteins are progressing as expected

Macroeconomic Context

Inflationary pressures drive higher incentive to donate; labor inflation impacts cost per liter FX tailwinds

Low exposure to interest rate hikes: c.65% of debt tied to a fixed interest rate

¹ Biotest Next Level (BNL) project is aimed at expanding production capacity in Dreieich, Germany, and at develop three key R&D projects (IgG Next Gen, Trimodulin, Fibrinogen)

1H 2022 Financial Highlights

Stronger Sequential Performance

				1H'22	
(EUR in millions)	1H'21	2H'21	Grifols	Biotest	Combined
Revenues	2,536.6	2,396.5	2,711.8	98.3	2,810.1
% Growth	(5.3%)	(10.0%)	6.9%	-	10.8%
% Growth at cc1	2.3%	(9.8%)	(0.5%)	-	3.4%
Gross Margin	1,114.1	848.5	1,054.2	23.6 ²	1,072.6
% Margin	43.9%	35.4%	38.9%	24.0%	38.2%
R+D	158.5	196.3	151.5	9.8	161.3
SG&A	507.0	554.5	553.3	14.6	567.9
EBITDA	634.5	327.0	617.9	5.7 ²	618.3
% Margin	25.0%	13.6%	22.8%	5.8%	22.0%
EBITDA Adj.	637.0	377.0	562.1	-	562.1
% Margin	25.1%	15.8%	20.7%	-	20.0%
Group Profit	266.8	(78.1)	152.8	(5.2)	143.6

Revenues growth supported by plasma improvements, underlying strong demand, product mix, price increases and FX tailwind, as well as two months' Biotest contribution

Absorption of fixed costs contributed to gross margin sequential improvement, which remained constrained by a high cost per liter, due mainly to donor fees and labor costs

Containment of Opex – as % of revenues decreased sequentially and vs. PY, supported by re-prioritization of R+D projects, divestments of non-strategic assets, and SG&A's savings plan. Inflationary pressures persist. Biotest impacted by Next Level costs².

Sequential 800bps+ EBITDA improvement triggered by Biopharma revenues growth and efforts to contain Opex. Potential upside as cost per liter is expected to decline gradually

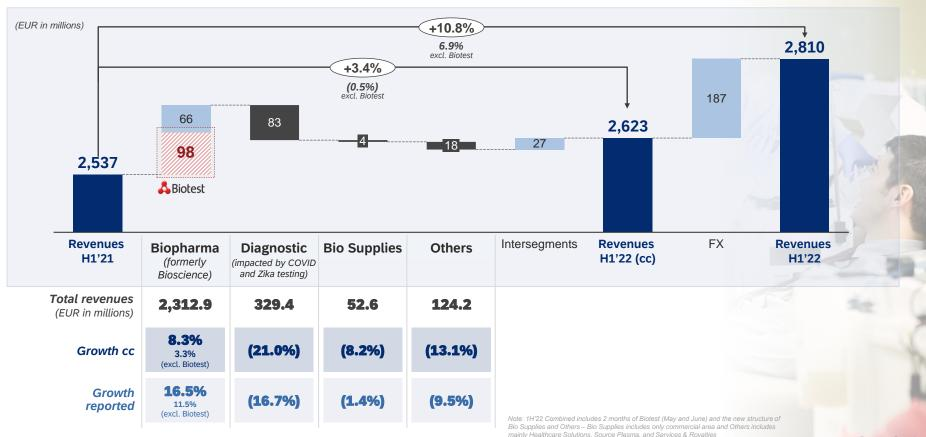
Net profit impacted by higher financial expenses

2022 Half Year Results

Constant currency (cc), which excludes exchange rate fluctuations period over period; ² Biotest Next Level (BNL) project is aimed at expanding production capacity in Dreieich, Germany, and at develop three key R&D projects (IgG Next Gen, Trimodulin, Fibrinogen); ² Elimination of intercompany transactions (EUR 5.3m) Note: 1H'22 Combined includes 2 months of Biotest (May and June); Biotest stand-alone figures includes elimination of transactions for consolidation purposes

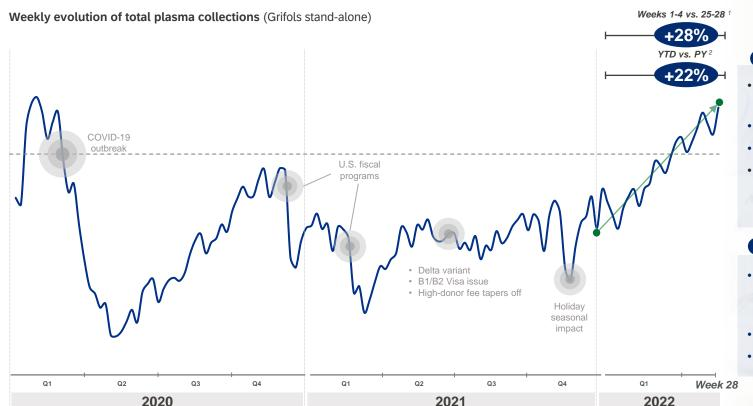
Revenues

Double-Digit Growth Driven by Biopharma, Biotest and FX



2022 Half Year Results -9 -

22% Growth Supported by Trend Above Pre-COVID Levels



Tailwinds

- Current macroeconomic context drives momentum
- Digital marketing enhancement
- New plasmapheresis devices
- Enhanced donor and employee experience including higher talent retention

Headwinds

- B1/B2 visa restrictions on U.S. Southern border. Potential upside if lifted
- · Donor compensation still high
- Labour Inflation pressures

Revenues – **Biopharma**¹

Robust Growth Driven by Key Proteins as Plasma Accelerates

Revenues increase and noteworthy IG, alpha-1 antitrypsin and specialty proteins performance triggered by plasma collection improvements, underlying strong demand and price increases

IG

[50-55% of revenues]

Mid-to-high single-digit growth

Solid performance of IVIG and SCIG driven by increasing volume coupled with mid-single-digit price increases

Alpha-1

[15-20% of revenues]

Mid-single-digit growth

Higher volume in the U.S. stemming from **larger patient base** and **pricing**. Higher demand mainly driven by competitor supply shortage leading to a positive impact in Germany, France, Spain and Italy

Albumin

[15-20% of revenues]

Mid-single-digit growth excl. 2Q 2021 phasing in China

Growth driven by U.S. higher demand following competitor supply issues

Specialty proteins
[10-15% of revenues]

High-single-digit growth

Supported by revenue growth of **Anti-D**, **Anti-H** and **Tetanus** vaccines revenue growth. **Recent launches** continue to significantly contribute

Recent launches

Xembify Humanic Globulin Subcutaneous (Human), 20%

Increasing demand and favorable customer mix

Albutein FlexBag™
Albumin (Human) U.S.P.

Fast adoption in the U.S.

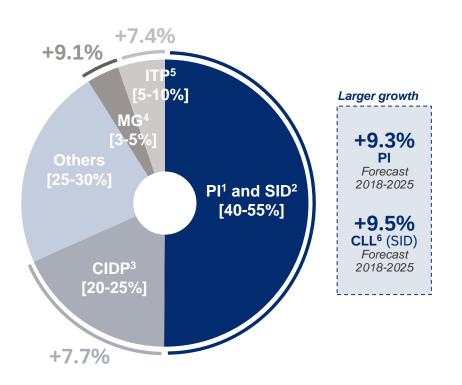
of U.S. Albumin sales in 1H'22

VistaSeal" Fibrin Sealant (Human) +44%

Driven by key European launches and U.S. market position

Long-Term Growth Potential of Immunoglobulin Market Remains Strong

IG indication use (%) and 2018-2025 forecasted market growth in the U.S.



Immunoglobulins defy the normal life-cycle of a pharmaceutical product and continue to grow

- In 2015-2021, IG market grew by 7-8% driven by PI, SID and CIDP
- Global demand for IG is expected to continue growing by high-single digit driven by PI and SID

Immunodeficiencies market growth is expected to outpace potential erosion from disruptive technologies

Source: MRR Report Analysis of the 2018 IVIG/SCIG Market in the United States and 2025 Forecast

Revenues – **Diagnostic**

Impacted by One-off COVID Testing & Zika Screening Termination

Excluding one-off COVID-19 tests in 1H 2021, Diagnostic declined by **5.2% cc (0.0% reported)** due to the termination of Zika NAT technology mandatory testing, partially offset by strong growth of blood typing solutions

NAT Donor Screening

[50-55% of revenues]

Down by double-digit

Impacted by the 1H 2021 non-recurring **COVID-19 testing** in Spain and Hungary, and termination of mandatory Zika testing. **Underlying business down by low double-digit** due to product and country mix and pricing

Blood Typing Solutions

[20-25% of revenues]

High-double-digit growth

Strong growth primarily in the **U.S.**, **Mexico**, and **Italy**

Recombinant Proteins

[15-20% of revenues]

Down by mid-to-high single-digit

Noteworthy were lower joint-business antigen sales

Growth drivers

CTS agreement



- Long-term NAT supply agreement
- Optimized efficiency of Grifols labs by leveraging on CTS expertise
- ✓ Building a long-term partnership with the world's largest lab

Distribution agreement through SRAAS



- ✓ Fastest IVD market worldwide with untapped market potential
- ✓ Integrated commercial model, combining Grifols' heritage with SRAAS' commercial expertise and broad reach

Revenues – **Bio Supplies**

Bio Supplies to Integrate Access Biologicals to Fully Unlock its Potential

Bio Supplies Biopharma and hyperimmunes plasma sales to 3rd parties decline, partially offset by a solid performance of Bio Supplies Diagnostic

Bio Supplies Biopharma

[55-60% of revenues]

Down by high-single-digit

Lower sales of NTU albumin and Fr.V, in part offset by cell culture

Bio Supplies Diagnostic

[20-25% of revenues]

Low-to-mid single-digit growth

Higher sales of plasma Diagnostic, test tubes and bio products in part offset by lower serum and blood cells resulting from lower collections

Hyperimmune plasma sales to 3rd parties [20-25% of revenues]

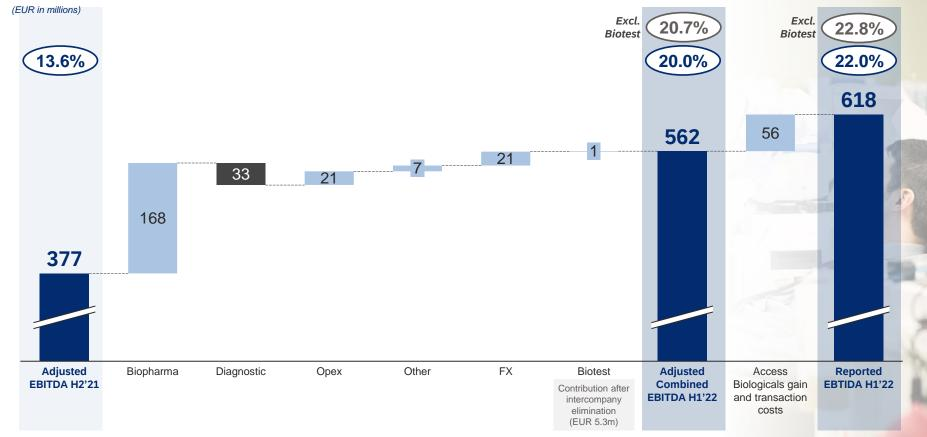
Down by double-digit

Lower sales of Anti-D and Anti-HB due to finalized contracts and Tetanus vaccine in part offset by Anti-RSV



EBITDA Bridge 1H 2022 vs. 2H 2021

Significant Sequential Margin Improvement

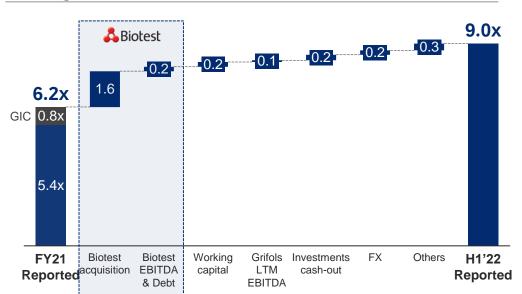


2022 Half Year Results -- 15 -

Financial Position

Commitment to Deleverage Remains Intact. Robust Liquidity Position

Leverage ratio



Deleverage supported by **EBITDA improvement**, **operating cash flow generation** and **capital allocation discipline** (structural cost plan, R&D prioritization, no cash dividends, lower CAPEX, **divestments** and no M&A)

EUR 525m

Cash and cash equivalents

EUR 1.6Bn

Liquidity position

No significant debt maturities until **2025**

MedKeeper business divested in July 2022¹

¹ Grifols has reached an agreement to sell in cash substantially all of the assets of the business of its subsidiary Goetech LLC, whose trade name is MedKeeper

Unlocking Further Revenue Growth Through Greater Business Momentum

Key growth lever...

Plasma collections

Expected to **continue accelerating** driven by...

Current macroeconomic context

Increasing collections per center

Technological, digital and operational enhancements

Potential upside if B1/B2 visa restrictions on the U.S. southern border are lifted

... triggering normalization of...

VOLUMES

Boost revenue growth mainly from **Biopharma**, supported by:

- Strong underlying demand
- Product and geo mix
- · Global price improvements

Revenue 2H'22

Double-digit growth (cc)

... and enhancement of ...

PROFITABILITY

Margins expansion backed by:

- Reduction of cost per liter
- Operational leverage
- Cost savings

while temporarily constrained by:

- Still high donor compensation
- Inflation labor pressures







Grifols' Sustainability Ambition and Alignment with SDGs, Mirrored in Our Sustainability Plan and 2030 Goals



aligned with



Sustainability Plan



30 Goals for **2030**

Advancing On Our Sustainability Roadmap

Grifols' Sustainability Ambition...

Grifols' Sustainability Ambition showcases our aim to continue building a sustainable business model, designed to create value for all our stakeholders, today and in the future.

We strive to make a **positive impact** on the lives of our donors, patients, and employees, while **sustainably** and ethically driving social and environmental progress. Guided by our **pioneering spirit**, we aim to **serve** as frontrunners of scientific advances and plasma-derived developments that improve patients' quality of life.

Our Ambition, aligned with the Sustainable Development Goals (SDGs), is mirrored in our Sustainability Plan, grounded on four main pillars — People, Commitment to Patients and Donors, Impact on Society, and Environmental Responsibility — with two transversals, Ethical Commitment and Innovation.

Grifols' 30 Goals for 2030 establish a strategic roadmap for the upcoming years.

2022 Half Year Results -20-

... Aligned With the Sustainable Development Goals (SDGs)

SDGs on which Grifols makes the greatest impact



2022 Half Year Results -21 - GRIFOLS

Advancing On Our Sustainability Roadmap

Grifols' Sustainability Plan: Six Core Pillars



ETHICS-DRIVEN OPERATIONS

Placing **human rights** at the core of our practices by integrating the **highest ethical standards** throughout the supply chain



PROMOTING HEALTH

Solid community where all donors understand their impact and feel valued for their commitment beyond compensation, and where all patients receive the treatment they need



PROTECTING THE PLANET

Promoting the common good by fostering healthy environments where people can live, work and play, and by raising awareness on the need to protect the planet



66%

SOCIAL IMPACT

Healthier and wealthier society by advancing social progress, supporting organizations and actively engaging with local communities



EMPLOYEE COMMITMENT

Ongoing efforts to drive diversity, continuous development, equal opportunities, gender equality and overall employee well-being across our global talent pool

FOSTERING INNOVATION

Scientific progress that, guided by our pioneering spirit, addresses the needs of patients and protects the rights, safety and well-being of clinical-trial participants

2022 Half Year Results -22 - GRIFOLS

Ethical Leadership – Progress 1H 2022

Generating Value Through Solid Governance

Grifols' Board of Directors



- A diverse and balanced board in terms of competence, backgrounds, areas of expertise, nationalities, age and gender
- Board members' areas of expertise reflect various industries including finance, healthcare, science and law

33% female board members

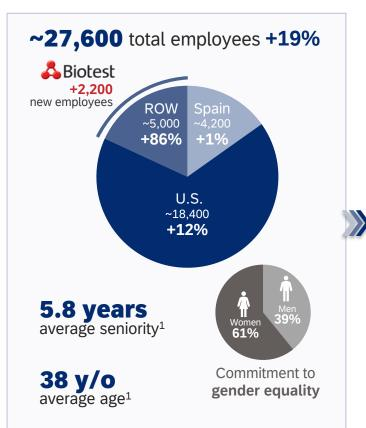
58% independent directors

- Sustainability Committee
- Audit Committee
- Appointments and Remuneration Committee

2022 Half Year Results -23- GRIFOLS

Our People – Progress 1H 2022

Our Team is in Our Top Priorities



Health and safety

- Progress on an updated version of the Health and Safety
 Policy and the Corporate H&S Manual (effective this year)
- 2 commitments set for 2030
- Launch of a 3-year Wellbeing Plan addressing cardiovascular risks · Focus on mental health in 1H'22

Training and development

- Grifols' Academy developed its objectives of promoting continuous learning and advancing digital transformation
- 1,300+ employees participated in 92+ programs in 28 countries
- · 2 commitments set for 2030
- One of the best companies to work for in the U.S. and Spain (Forbes)

Work-life balance

- Roll-out of a new global flexibility program: Flexibility for U
 - ✓ Grounded on flexibility, mutual trust and co-responsibility
 - ✓ Hybrid model combining remote and on-site work
 - ✓ Promotes innovation, creativity and knowledge sharing

Diversity and inclusion

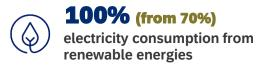
- Currently on year 2 of Diversity and Inclusion Plan, focusing on work values across generations
- Implemented training actions, establishment of local working groups, and design and development of enhanced HR processes
- 3 commitments set for 2030

Environmental Responsibility – Progress 1H 2022

Advancing to Further Minimize our Environmental Impact

- An external audit to renew the Environmental Management System was carried out in ISO 14001 certified companies in Spain and the United States, with fully satisfactory results
- 2 Building on our ambitious 2030 environmental goals by increasing...





achieving zero net emissions by 2050

3 Progress on the Corporate Environmental Program 2020-2022...

Achievement of LEED Gold certification for the new corporate office building in Sant Cugat (Barcelona)



Construction underway of a new anaerobic wastewater treatment plant in Parets del Vallès (Barcelona), expected to become operational by year-end 2022

Ongoing work to expand the existing wastewater treatment plant in the Clayton (North Carolina) facility

The Clayton plant renewed its UL-Zero Waste to Landfill Gold Certification, diverting 99% of the waste from landfills and only 7% to incineration with energy recovery



Net Revenue by Division

In thousands of euros	1H 2022	1H 2021**	% Var	% Var cc*
BIOPHARMA	2,312,890	1,986,024	16.5%	8.3%
DIAGNOSTIC	329,436	395,483	(16.7%)	(21.0%)
BIO SUPPLIES	52,553	53,288	(1.4%)	(8.2%)
OTHERS	124,161	137,210	(9.5%)	(13.1%)
INTERSEGMENTS	(8,948)	(35,373)	74.7%	76.4%
TOTAL	2,810,092	2,536,632	10.8%	3.4%

^{*} Constant currency (cc) excludes exchange rate fluctuations over the period.

^{**} For comparison purposes, 2021 figures have been reclassified in accordance with new business units

Net Revenue by Region

In thousands of euros	1H 2022	1H 2021	% Var	% Var cc*
US + CANADA	1,816,983	1,576,893	15.2%	5.4%
UE	473,623	452,536	4.7%	4.3%
ROW	519,486	507,203	2.4%	(3.7%)
TOTAL	2,810,092	2,536,632	10.8%	3.4%

^{*} Constant currency (cc) excludes exchange rate fluctuations over the period.

Profit and Loss

In thousands of euros	1H 2022	1H 2021	Var
NET REVENUES	2,810,092	2,536,632	10.8%
COST OF SALES	(1,737,541)	(1,422,509)	22.1%
GROSS MARGIN	1,072,551	1,114,123	(3.7%)
% Net revenues	38.2%	43.9%	
R&D	(161,282)	(158,542)	1.7%
SG&A	(567,890)	(507,002)	12.0%
OPERATING EXPENSES	(729, 172)	(665,544)	9.6%
OTHER INCOME	4,508	-	
SHARE OF RESULTS OF EQUITY ACCOUNTED INVESTEES - CORE ACTIVITIES	79,459	14,971	430.8%
OPERATING RESULT (EBIT)	427,346	463,550	(7.8%)
% Net revenues	15.2%	18.3%	
FINANCIAL RESULT	(198,753)	(119,437)	66.4%
SHARE OF RESULTS OF EQUITY ACCOUNTED INVESTEES	(706)	34,122	(102.1%)
PROFIT BEFORE TAX	227,887	378,235	(39.7%)
% Net revenues	8.1%	14.9%	
INCOME TAX EXPENSE	(51,275)	(75,647)	(32.2%)
% of pre-tax income	22.5%	20.0%	
CONSOLIDATED PROFIT	176,612	302,588	(41.6%)
RESULT ATTRIBUTABLE TO NON-CONTROLLING INTERESTS	32,963	35,773	(7.9%)
GROUP PROFIT	143,649	266,815	(46.2%)
% Net revenues	5.1%	10.5%	

Cash Flow

In thousands of euros	1H 2022	1H 2021
REPORTED GROUP PROFIT	143,649	266,815
DEPRECIATION AND AMORTIZATION	187,208	166,754
NET PROVISIONS	10,167	562
OTHER ADJUSTMENTS AND OTHER CHANGES IN WORKING CAPITAL	(67,958)	143,088
CHANGES IN INVENTORIES	(228,441)	(65,878)
CHANGES IN TRADE RECEIVABLES	(44,810)	(142,672)
CHANGES IN TRADE PAYABLES	31,716	(29,367)
CHANGE IN OPERATING WORKING CAPITAL	(241,535)	(237,917)
NET CASH FLOW FROM OPERATING ACTIVITIES	31,531	339,302
BUSINESS COMBINATIONS AND INVESTMENTS IN GROUP COMPANIES	(1,545,046)	(492,249)
CAPEX	(123,975)	(117,298)
R&D/OTHER INTANGIBLE ASSETS	(19,066)	(15,323)
OTHER CASH INFLOW / (OUTFLOW)	(108,965)	1,508
NET CASH FLOW FROM INVESTING ACTIVITIES	(1,797,052)	(623,362)
FREE CASH FLOW	(1,765,521)	(284,060)
PROCEEDS FROM / (PAYMENTS) FOR EQUITY INSTRUMENTS	0	(125,703)
ISSUE / (REPAYMENT) OF DEBT	(447,431)	467,002
DIVIDENDS (PAID) / RECEIVED	3,927	(256,539)
OTHER CASH FLOWS FROM/(USED IN) FINANCING ACTIVITIES	10,816	350
NET CASH FLOW FROM FINANCING ACTIVITIES	(432,688)	85,110
TOTAL CASH FLOW	(2,198,209)	(198,950)
CASH AND CASH EQUIVALENTS AT THE BEGINNING OF THE YEAR	2,675,611	579,647
EFFECT OF EXCHANGE RATE CHANGES IN CASH AND CASH EQUIVALENTS	52,781	17,167
CASH RECLASSIFIED TO ASSETS HELD FOR SALE	(5,089)	
CASH AND CASH EQUIVALENTS AT THE END OF THE PERIOD	525,094	397,864



Balance Sheet

ASSETS		
In thousands of euros	June 2022	December 2021
NON-CURRENT ASSETS	16,606,301	13,723,555
GOODWILL AND OTHER INTANGIBLE ASSETS	10,543,345	8,661,508
PROPERTY PLANT & EQUIPMENT	3,269,409	2,547,497
INVESTMENTS IN EQUITY ACCOUNTED INVESTEES	1,998,798	1,999,776
NON-CURRENT FINANCIAL ASSETS	590,266	362,267
OTHER NON-CURRENT ASSETS	204,483	152,507
CURRENT ASSETS	4,432,773	5,510,280
NON CURRENT CONTRACT ASSETS HELD FOR SALE	90,305	0
INVENTORIES	2,933,637	2,259,354
CURRENT CONTRACT ASSETS	42,649	1,939
TRADE AND OTHER RECEIVABLES	730,283	499,708
OTHER CURRENT FINANCIAL ASSETS	36,499	2,029,707
OTHER CURRENT ASSETS	74,306	64,079
CASH AND CASH EQUIVALENTS	525,094	655,493
TOTAL ASSETS	21,039,074	19,233,835

In thousands of euros	June 2022	December 2021
EQUITY	8,419,388	7,317,098
CAPITAL	119,604	119,604
SHARE PREMIUM	910,728	910,728
RESERVES	4,320,627	4,133,388
TREASURY STOCK	(158,761)	(164,189)
CURRENT YEAR EARNINGS	143,649	188,726
OTHER COMPREHENSIVE INCOME	993,987	335,352
NON-CONTROLLING INTERESTS	2,089,554	1,793,489
NON-CURRENT LIABILITIES	10,963,356	8,442,425
NON-CURRENT FINANCIAL LIABILITIES	10,103,828	7,768,950
OTHER NON-CURRENT LIABILITIES	859,528	673,475
CURRENT LIABILITIES	1,656,330	3,474,312
CURRENT FINANCIAL LIABILITIES	483,668	2,438,291
OTHER CURRENT LIABILITIES	1,158,648	1,036,021
LIABILITIES ASSOCIATES WITH NON-CURRENT ASSETS H.	14,014	0
TOTAL EQUITY AND LIABILITIES	21,039,074	19,233,835

GRIFOLS

Investor Relations & Sustainability

+34 93 571 02 21

investors@grifols.com

inversores@grifols.com

